

Advanced Heating & Hot Water Systems

316L Stainless Steel, Fire Tube Heat Exchanger

10 to 1 Turndown Ratio

Advanced Modulating Gas Condensing Boiler; up to **95% AFUE**

Equipped with Highly Innovative Gas Leak Detector

Venting: 2" or 3" PVC, CPVC or Polypropylene

No Primary/ Secondary Piping Needed

Supply and Return Connections on Both the Top and Bottom

www.htproducts.com

High Efficiency

Medium Mass





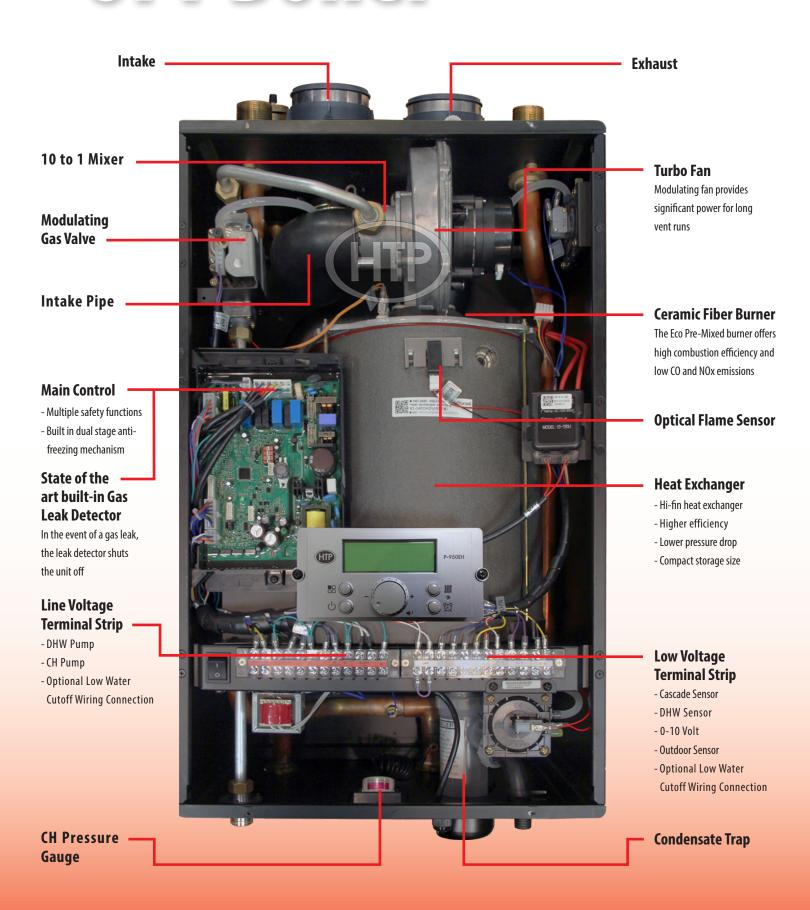





Fighting the High Cost of Heating

UFT Boiler

A CLOSER LOOK



MULTIFUNCTION CONTROL PANEL



INCLUDED IN THE BOX

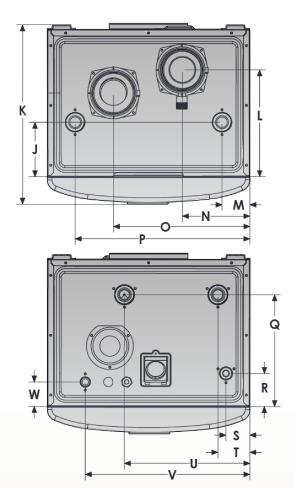
- 2 Vent Screens (3")
- 30 PSI Pressure Relief Valve
- 11/4" x 11/4" x 3/4" Tee (steel) & 3/4" Street Elbow (steel)
- Anchors & Wall Mounting Bracket
- Quick Reference Guide,
 User & Installation Manuals
- Condensate Hose
- Spare Parts Kit
- 3" CPVC Pipe (6" Length)
- Outdoor Sensor with Screws & Anchors

OPTIONAL EQUIPMENT

- System Sensor
- Indirect Tank Sensor
- 3", 4", 6" Stainless Steel Outside Termination Vent Kit
- 3" PVC Concentric Vent Kit
- U.L. 353 Compliant Low Water Cutoff w/ Manual Reset
- PC Connection Kit
- Condensate Neutralizer

DIMENSIONS





	DESCRIPTION	DIAMETER
Α	CH SUPPLY ADAPTERS	1-1/4" NPT
В	CH RETURN ADAPTERS	1-1/4" NPT
С	GAS CONNECTION ADAPTER	3/4" NPT
D	CONDENSATE DRAIN ADAPTER	1/2" NPT
E	AIR INTAKE PIPE CONNECTION	3″
F	EXHAUST PIPE CONNECTION	3″

MODEL	G	Н	- 1	J	K	L	М	N	0	Р	Q	R	S	Т	U	V	W
UFT-80W UFT-100W	17.5	28.75	34	2.15	15.5	9.14	2.38	5.82	11.66	14.94	9.56	2.83	2.05	2.74	10.73	14.07	2.09
UFT-120W UFT-140W	17.5	28.75	34	2.15	15.5	9.14	2.38	5.82	11.66	14.94	9.56	2.83	2.05	2.74	10.73	14.07	2.09
UFT-175W	COMING SOON																

Mod	del	UFT-80W	UFT-80W UFT-100W UFT-120W UFT-140W UFT-175				UFT-199W				
Input Rate		8,000~80,000 Btu/hr					20,000~199,000 Btu/hr				
Dimensions (W - H - D)		W 17.25" - H 29.0" - D 15.5" W 19.68" - H 31.89" - D 17"									
Installation Type		Indoor / Wall hung									
Vent Type		Forced Draft Direct-vent									
Combined Vent Length & Venting Materials		2"(50ft) , 3"(100ft) / PVC, CPVC, PP									
Ignition		Direct Electronic Ignition									
Gas Supply	Natural Gas	3.5" WC to 14" WC									
Pressure	Propane Gas	3.5" WC to 14" WC									
Dower Cumby	Main Supply	120V 60Hz									
Power Supply	Max Power	160W									
Water Pressure		Min 15 ~ Max 30 PSI									
Connection	Supply/Return	1-1/4" NPT									
Sizes	Gas Inlet	3/4" NPT									
Warranty		Limited 12 Year Residential Warranty									